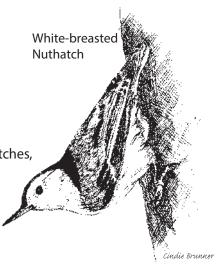
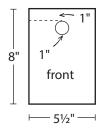
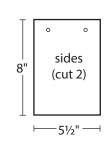
Nest Box

House and Bewick's Wrens; Black-capped, Mountain, Boreal, Chestnut-backed, and Carolina Chickadees; Juniper, Black-crested, Oak, Tufted, and Bridled Titmice; Pygmy, White-breasted, Red-breasted, and Brown-headed Nuthatches; Prothonotary and Lucy's Warbler; and Flying Squirrel

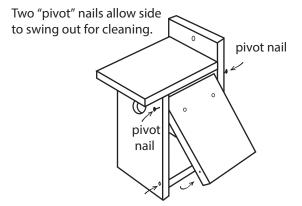
Note: Entrance hole diameter is 1" for House Wrens, Lucy's Warblers, Brown-headed Nuthatches, and Pygmy Nuthatches. Use 1 1/8" diameter for all chickadees and Bewick's Wren. Use 11/4" diameter for White-breasted Nuthatch, Red-breasted Nuthatch, Prothonotary Warbler, all titmouse species, and Flying Squirrel. Entrance holes 11/4" and larger will admit House Sparrows so only use the larger diameter in heavily-wooded areas where there are few House Sparrows.





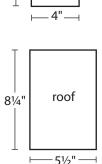


51/21



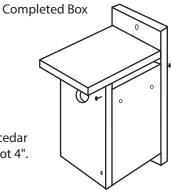
11" back

51/2"



floor

Use a nail or screw at bottom to keep side closed.



Increase Your Chances of Nest Box Success!

Information on natural history, habitat, nest box placement, and management for Midwestern birds is available in Woodworking for Wildlife. Order at minnesotasbookstore.com



Note: these dimensions are for 34" thick board. Some cedar boards are 4" thick. If so, the floor must be 334" wide, not 4".

Lumber: 1" x 6" x 4'

<u> </u>	81/4"	8"	8"	8"	 4" <u>-</u>
back	roof	front 🔘	side	side	floor





